

Clean - Drain - Dry - Dispose Waterless Cleaning Systems

Quick Start Guide



Welcome to the CD3 Waterless Cleaning System

This is a waterless, user operated, and **entirely free** watercraft cleaning station.

That means...

It's up to YOU to clean off your boat- Because everybody likes a clean boat.

CD3 Systems follow a simple protocol that employs the proven Best Management Practices (BMP's) of **Cleaning**, **Draining**, **Drying**, **and Disposing** that all boaters can easily do to keep vessels free of any AIS (Aquatic invasive Species).

Enjoy using this CD3 System, and thanks for doing your part to stop the spread of Aquatic Invasive Species like:

Zebra Mussels



Spiny Water Flea



Eurasian Watermilfoil



EVERYBODY LIKES A CLEAN BOAT™

Primary Steps

Clean

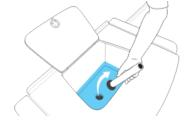
Use the provided hand tools to remove all organic matter from the watercraft and trailer.



Drain

Remove plugs and drain livewells and ballast.

Use the provided vacuum to remove any water leftover or on deck.



Dry

Use the provided air compressor to dry all wet parts of watercraft and trailer

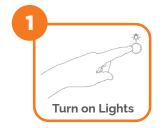


Dispose

Make sure all unused bait or leftover organic material is properly disposed of in trash or compost.



Operating Instructions










































Visit www.stopais.com on any smartphone or computer to access interactive instructions.

More questions?

Visit www.cd3systems.com for more information.

For all sales or other questions, or to report a malfunctioning station, please call 612.467.9441

CD3 is proudly partnered with:



Clean Drain Dry Initiative



PlayCleanGo



Wildlife Forever







Find us on social media @cd3systems



EVERYBODY LIKES A CLEAN BOAT™

MADE IN MINNESOTA, USA © 2022 CD³